



SPECIFICATION SHEET

MODEL #NS-15A / NS-15 NOBLE COLLECTION

36"/46" SINGLE VANITY

FEATURES:

- BASE MATERIAL: 100% Made of FSC certified select hardwood
- FINISH: Coated with an eco-friendly multi-layered varnish low in VOCs for advanced protection against water, stain and mildew
- HANDLES: Swarovski floral knobs and a Swarovski rectangular handle
- DRAWERS: Small drawers and standard central drawer with full extension soft-close mechanism using Hettich™ hardware. Fully finished interiors to match exterior
- COUNTERTOP: 11/2" Double edge stone countertop with attached backsplash pre-drilled for single hole faucet installation
- FAUCET TYPE: Not included
- SINK: Large oval undermount ceramic sink with overflow
- MOUNTING: Floor standing installation

27"/30" MIRROR

FEATURES:

- BASE MATERIAL: 100% Made of FSC certified select hardwood
- FINISH: Frame coated with an eco-friendly multi-layered varnish low in VOCs for advanced protection against water, stain and mildew

WARRANTY: Two year residential limited warranty to original purchaser. See godibathroom.com for detailed warranty information. **INSTALLATION NOTES:** Professional installation required according to our installation guide and your local federal, provincial, state and local building codes and regulations.

| ITEM | SKU | COLOUR | OVERALL DIMENSIONS | N.W. G.W. |
|------------|---|---|-----------------------------|-------------|
| VANITY | NS15VT-GB NS15VT-GW | Gloss Black Gloss White | 46.0" W x 34.1" H x 22.0" D | 45kg 67kg |
| | NS15AVT-GW | Gloss White | 35.7" W x 34.0" H x 20.5" D | 40kg 52kg |
| COUNTERTOP | NS15CT-BGT NS15CT-CWM NS15CT-CNM | Black Granite Carrara White Marble Crema Nuovo Marble | 45.7" W x 1.5" H x 22.0" D | 29kg 40kg |
| | NS15ACT-BGT NS15ACT-CWM NS15ACT-CNM | Black Granite Carrara White Marble Crema Nuovo Marble | 35.4" W x 1.5" H x 20.7" D | 22kg 40kg |
| SINK | NS15-G188 | Oval Ceramic Undermount Sink | 19.3" W x 13.6" D | 10kg 18kg |
| MIRROR | NS15MR-GB NS15MR-GW | Gloss Black Gloss White | 29.5" W x 39.4" H x 1.2" D | 11kg 23kg |
| | NS15AMR-GW | Gloss White | 27.0" W x 39.4" H x 1.2" D | 9kg 15kg |







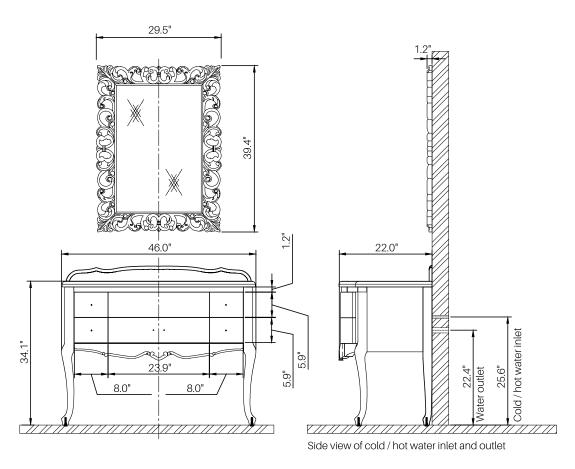


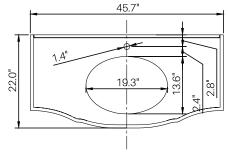


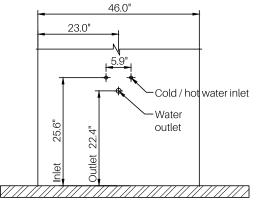


SPECIFICATION SHEET

MODEL #NS-15 NOBLE COLLECTION







Elevation view of cold / hot water inlet and outlet Plumbing inlets and outlets may vary based on location









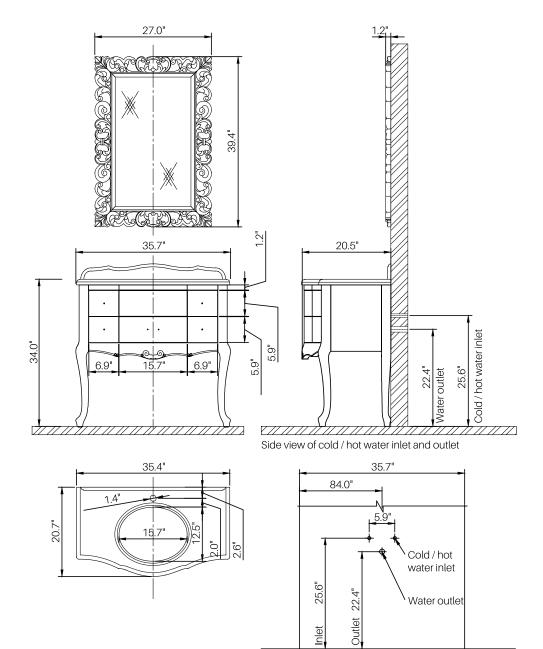






SPECIFICATION SHEET

MODEL #NS-15A NOBLE COLLECTION



Elevation view of cold / hot water inlet and outlet Plumbing inlets and outlets may vary based on location









